



LP980-SA80 - January 29, 2016

Item # LP980-SA80 was discontinued on January 29, 2016. For informational purposes, this is a copy of the website content at that time and is valid only for the stated product.

PIGTAILED LASER DIODES, SINGLE MODE FIBER



Hide Overview


OVERVIEW

Features

- Single Mode Pigtails from 405 nm to 1625 nm
- Internal 8°-Angle-Cleaved
 Fiber (See the Design Tab)
- Connector: FC/PC or FC/APC (2.0 mm Narrow Key)
- 1 m of SM Fiber
- · Custom Pigtails Available Upon Request

This webpage contains Thorlabs' pigtailed laser diodes with single mode (SM) fiber. Diodes are arranged by wavelength and then power. The tables below list basic specifications to help you narrow down your search quickly. The blue button in the Info column within the tables opens a pop-up window that contains more detailed specifications for each item, as well as mechanical drawings.

Our high-quality SM pigtail alignment process for laser diodes includes multiple test and inspection points that ensure that the coupling efficiency is maximized. In addition, the input end of the fiber is cleaved at an 8° angle in order to minimize back reflections that can cause the output intensity to



	Laser Diode Selection Guide
	UV (375 nm)
Shop by	Visible (404 nm - 690 nm)
Wavelength	NIR (705 nm - 2000 nm)
	MIR (3.42 μm - 9.60 μm)
	TO Can (Ø3.8, Ø5.6, Ø9, and Ø9.5 mm)
	TO Can Pigtail (SM)
	TO Can Pigtail (PM)
	TO Can Pigtail (MM)
	FP Butterfly Package
	FBG-Stabilized Butterfly Package
	Chip on Submount
Shop by	MIR Fabry-Perot Two-Tab C-Mount
Package/Type	One-Tab C-Mount
	Single Frequency Lasers
	DFB Single-Frequency TO Can Pigtail (SM)
	VHG-Stabilized Single-Frequency TO Can Pigtail (SM)
	ECL Single-Frequency Butterfly Package
	DBR Single-Frequency Butterfly Package
	MIR DFB Two-Tab C-Mount
	MIR DFB D-Mount

fluctuate (see the *Design* tab for details). Single mode pigtails provide coherent fiber-coupled output from a laser diode. We offer versions based on TO-packaged diodes (Ø5.6 mm, Ø9 mm, or non-standard Ø9.5 mm).

While the center wavelength is listed for each laser diode, this is only a typical number. The center wavelength of a particular unit varies from production run to production run, so the diode you receive may not operate at the typical center wavelength. After clicking "Choose Item" below, a list will appear that contains the dominant wavelength, output power, and operating current of each in-stock unit. Clicking on the red Docs Icon next to the serial number provides access to a PDF with serial-number-specific L-I-V and spectral characteristics

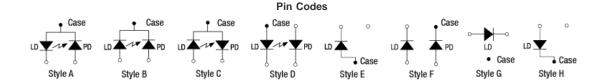
- 1										
	Webpage Features									
	0	Clicking this icon opens a window that contains specifications and mechanical drawings.								
al n		Clicking this icon allows you to download our standard support documentation.								
	Choose Item	Clicking the words "Choose Item" opens a drop-down list containing all of the in-stock lasers around the desired center wavelength. The red icon next to the serial number then allows you to download L-I-V and spectral measurements for that serial-numbered device.								

The reliability of the laser diode/pigtail rapidly declines at higher temperatures. Therefore, for stable output power and wavelength, it is highly recommended that you use a temperature controller with these products. Diodes can also be temperature tuned, which will alter the lasing wavelength.

Laser diodes are sensitive to electrostatic shock. Please take the proper precautions when handling the device, such as using an ESD wrist strap. These lasers are also sensitive to optical feedback, which can cause significant fluctuations in the output power of the laser diode depending on the application.

We recommend cleaning the fiber connector before each use if there is any chance that dust or other contaminants may have deposited on the surface. The laser intensity at the center of the fiber tip can be very high and may burn the tip of the fiber if contaminants are present. While the connectors on these pigtailed laser diodes are cleaned and capped before shipping, we cannot guarantee that they will remain free of contamination after they are removed from the package. For all of these pigtailed laser diodes, the laser should be off when connecting or disconnecting the device from other fibers, particularly for lasers with power levels above 10 mW.

Please contact Technical Support if you would like a quote on custom pigtailed laser diodes or for a volume order.



For warranty information and the Thorlabs Life Support and Military Use Policy for laser diodes, please refer to the LD Operation tab.

Hide Design

DESIGN

The drawing to the right shows a laser diode's emitted light focused into an angle-polished fiber. By angling the ferrule 8°, light that is not coupled into the optical fiber is reflected away from the laser diode. If this reflected light were reflected back toward the diode, light would be coupled into the diode and cause fluctuations in power and wavelength.



Further Reducing Back Reflection

Although we use a fiber coupling design that minimizes back reflections, other factors may couple light back into the fiber. Many of our standard pigtailed laser diodes feature optical fiber with an FC/PC connector. When the FC/PC connector is not connected directly to another FC/PC connector, about 4% of light in the fiber is reflected back toward the laser diode due to the silica/air interface. Customers who require a silica/air interface or minimal back reflections in their application can contact Tech Support to request FC/APC connectors. As FC/APC connectors have an angled polish, light reflected back toward the diode will be further minimized. We stock one pigtailed diode for 808 nm (Item # LP808-SA40) and one pigtailed diode for 980 nm (Item # LP980-SA80) with FC/APC connectors.

Hide LD Operation

LD OPERATION

Laser Diode and Laser Diode Pigtail Warranty

When operated within their specifications, laser diodes have extremely long lifetimes. However most failures occur from mishandling or operating the lasers

beyond their maximum ratings. Laser Diodes are among the most static sensitive devices currently made. Since Thorlabs does not receive any warranty credit from our laser manufacturers we cannot guarantee the lasers after their sealed package has been open. Thorlabs will be happy to extend a full refund or credit for any lasers returned in their original sealed package.

Handling and Storage Precautions

Because of their extreme susceptibility to damage from electrostatic discharge (ESD), care should be taken whenever handling and operating laser diodes:

- Wrist Straps: Use grounded anti-static wrist straps whenever handling diodes.
- · Anti-static Mats: Always work on grounded anti-static mats.
- · Storing Lasers: When not in use, short the leads of the laser together to protect against ESD damage.

Operating and Safety Precautions

Use an appropriate driver, laser diodes require precise control of operating current and voltage to avoid overdriving the lasers. In addition, the laser driver should provide protection against power supply transients. Select a laser driver appropriate for your application. **Do not use a voltage supply with a current limiting resistor** since it does not provide sufficient regulation to protect the laser.

- Power Meters: When setting up and calibrating a laser with its driver, use a NIST-traceable power meter to precisely measure the laser output. It is usually safest to measure the laser output directly before placing the laser in an optical system. If this is not possible, be sure to take all optical losses (transmissive, aperture stopping, etc.) into consideration when determining the total output of the laser.
- Reflections: Flat surfaces in the optical system in front of a laser diode can cause some of the laser energy to reflect back onto the laser's monitor photodiode giving an erroneously high photodiode current. If optical components are moved within the system and energy is no longer reflected onto the monitor photodiode, a constant power feedback loop will sense the drop in photodiode current and try to compensate by increasing the laser drive current and possibly overdriving the laser. Back reflections can also cause other malfunctions or damage to laser diodes. To avoid this, be sure that all surfaces are angled 5-10° and when necessary, use optical isolators to attenuate direct feedback into the laser.
- Heat Sinks: Laser lifetime is inversely proportional to operating temperature. Always mount the laser in a suitable heat sink to remove excess heat
 from the laser package.
- Voltage and Current Overdrive: Be careful not to exceed the maximum voltage and currents even momentarily. Also, reverse voltages as little as 3 V can damage a laser diode.
- ESD Sensitive Device: Even when a laser is operating it is susceptible to ESD damage. This is particularly aggravated by using long interface cables between the laser and its driver due to the inductance that the cable presents. Avoid exposing the laser or its mounting apparatus to ESDs at all times
- ON/OFF and Power Supply Coupled Transients: Because of their fast response times, laser diodes can be easily damaged by transients less than 1
 µs. High current devices such as soldering irons, vacuum pumps, fluorescent lamps, etc., can cause large momentary transients; use surge-protected
 outlets.

If you have any questions regarding laser diodes, please call your local Thorlabs Technical Support office for assistance.

Life Support and Military Use Application Policy

THORLABS' PRODUCTS ARE NOT AUTHORIZED FOR USE AS CRITICAL COMPONENTS IN LIFE SUPPORT DEVICES OR SYSTEMS OR IN ANY MILITARY APPLICATION WITHOUT THE EXPRESS WRITTEN APPROVAL OF THE PRESIDENT OF THORLABS, INC.

As used herein:

- 1. Life support devices or systems are devices or systems which, (a) are intended for surgical implant into the body, or (b) support or sustain life, and whose failure to perform, when properly used in accordance with instructions for use provided in the labeling, can be reasonably expected to result in a significant injury to the user.
- 2. A critical component is any component in a life support device or system whose failure to perform can be reasonably expected to cause the failure of the life support device or system or to affect its safety or effectiveness.
- 3. The Thorlabs products described in this document are not intended nor warranted for usage in Military Applications.

Hide Laser Safety

LASER SAFETY

Laser Safety and Classification

Safe practices and proper usage of safety equipment should be taken into consideration when operating lasers. The eye is susceptible to injury, even from very low levels of laser light. Thorlabs offers a range of laser safety accessories that can be used to reduce the risk of accidents or injuries. Laser emission in the visible and near infrared spectral ranges has the greatest potential for retinal injury, as the cornea and lens are transparent to those wavelengths, and the lens can focus the laser energy onto the retina.

Safe Practices and Light Safety Accessories

- Thorlabs recommends the use of safety eyewear whenever working with laser beams with non-negligible powers (i.e., > Class 1) since metallic tools such as screwdrivers can accidentally redirect a beam.
- Laser goggles designed for specific wavelengths should be clearly available near laser setups to protect the wearer from unintentional laser reflections.
- Goggles are marked with the wavelength range over which protection is afforded and the minimum optical density within that range.
- Laser Barriers and Blackout Materials can prevent direct or reflected light from leaving the experimental setup area.
- Thorlabs' Enclosure Systems can be used to contain optical setups to isolate or minimize laser hazards.
- A fiber-pigtailed laser should always be turned off before connecting it to or disconnecting it from another fiber, especially when the laser is at power levels above 10 mW.
- All beams should be terminated at the edge of the table, and laboratory doors should be closed whenever a laser is in use.
- · Do not place laser beams at eye level.
- · Carry out experiments on an optical table such that all laser beams travel horizontally.
- · Remove unnecessary reflective items such as reflective jewelry (e.g., rings, watches, etc.) while working near the beam path.
- · Be aware that lenses and other optical devices may reflect a portion of the incident beam from the front or rear surface.
- Operate a laser at the minimum power necessary for any operation.
- · If possible, reduce the output power of a laser during alignment procedures.
- · Use beam shutters and filters to reduce the beam power.
- Post appropriate warning signs or labels near laser setups or rooms.
- Use laser sign lightboxes if operating Class 3R or 4 lasers (i.e., lasers requiring the use of a safety interlock).
- Do not use Laser Viewing Cards in place of a proper Laser Barrier or Beam Trap.



Lasers are categorized into different classes according to their ability to cause eye and other damage. The International Electrotechnical Commission (IEC) is a global organization that prepares and publishes international standards for all electrical, electronic, and related technologies. The IEC document 60825-1 outlines the safety of laser products. A description of each class of laser is given below:

Class	Description	Warning Label
1	This class of laser is safe under all conditions of normal use, including use with optical instruments for intrabeam viewing. Lasers in this class do not emit radiation at levels that may cause injury during normal operation, and therefore the maximum permissible exposure (MPE) cannot be exceeded. Class 1 lasers can also include enclosed, high-power lasers where exposure to the radiation is not possible without opening or shutting down the laser.	CLASS 1 UNIS PRODOT
1M	Class 1M lasers are safe except when used in conjunction with optical components such as telescopes and microscopes. Lasers belonging to this class emit large-diameter or divergent beams, and the MPE cannot normally be exceeded unless focusing or imaging optics are used to narrow the beam. However, if the beam is refocused, the hazard may be increased and the class may be changed accordingly.	LASER RADIATION DO NET WENT THE COLOR WITH COMMENT AND THE COLOR OF COMMENT AND THE COLOR OF COLOR OF COMMENT AND THE COLOR OF CO
2	Class 2 lasers, which are limited to 1 mW of visible continuous-wave radiation, are safe because the blink reflex will limit the exposure in the eye to 0.25 seconds. This category only applies to visible radiation (400 - 700 nm).	LASER RADIATION DO NOT SUMMER INTO BEAUM CLASS 2 LASER MICROSCY
2M	Because of the blink reflex, this class of laser is classified as safe as long as the beam is not viewed through optical instruments. This laser class also applies to larger-diameter or diverging laser beams.	LASE RADIATION DO NOT REALE WICE BEAM OF WAS DESCRIPTIVED OFFICE WITH AMAZES CLASS 2M LASE R PRODUCT
3R	Lasers in this class are considered safe as long as they are handled with restricted beam viewing. The MPE can be exceeded with this class of laser, however, this presents a low risk level to injury. Visible, continuous-wave lasers are limited to 5 mW of output power in this class.	LASER RADIATION ACCOUNTED BY CAROLINE CLASS OF LANGIFFEDOLICE
3B	Class 3B lasers are hazardous to the eye if exposed directly. However, diffuse reflections are not harmful. Safe handling of devices in this class includes wearing protective eyewear where direct viewing of the laser beam may occur. In addition, laser safety signs lightboxes should be used with lasers that require a safety interlock so that the laser cannot be used without the safety light turning on. Class-3B lasers must be equipped with a key switch and a safety interlock.	LASER RADIATION JANUS CRIMINAS TO BOUNG CARS SI LABORROOUT
4	This class of laser may cause damage to the skin, and also to the eye, even from the viewing of diffuse reflections. These hazards may also apply to indirect or non-specular reflections of the beam, even from apparently matte surfaces. Great care must be taken when handling these lasers. They also represent a fire risk, because they may ignite combustible material. Class 4 lasers must be	LASER RADIATION ADJECTS ON BOX DOCUMENT TO DESCRIPT CLASS 4 LAMEN PRODUCT

















equipped with a key switch and a safety interlock.

All class 2 lasers (and higher) must display, in addition to the corresponding sign above, this triangular warning sign



Hide 405 - 488 nm Pigtails

405 - 488 nm Pigtails

Item #	Info	Wavelength	Power (Typ.) ^a	Typical/Max Drive Current ^a	Pin Code ^b	Package	Compatible Socket	Wavelength Tested	Recommended Mount(s)	Recommended Driver
LP405-SF10	0	405 nm	10 mW	50 mA / 60 mA	В	Ø5.6 mm SM Pigtail, FC/PC	S7060R ^c	Yes	LDM9LP or CLD1011LP	ITC4001 ^d
LP405-SF30	0	405 nm	30 mW	100 mA / 150 mA	G	Ø5.6 mm SM Pigtail, FC/PC	S7060R ^c	Yes	LDM9LP or CLD1010LP	ITC4001 ^d
LP406-SF20	0	406 nm	20 mW	75 mA / 100 mA	G	Ø5.6 mm SM Pigtail, FC/PC	S7060R ^c	Yes	LDM9LP or CLD1010LP	ITC4001 ^d
LP450-SF15	0	450 nm	15 mW	85 mA / 120 mA	Е	Ø9 mm SM Pigtail, FC/PC	S8060 or S8060-4	Yes	LDM9LP or CLD1010LP	ITC4001 ^d
LP473-SF6	0	473 nm	6 mW	80 mA / 120 mA	В	Ø5.6 mm SM Pigtail, FC/PC	S7060R ^c	Yes	LDM9LP or CLD1011LP	ITC4001 ^d
LP488-SF20	0	488 nm	20 mW	85 mA / 110 mA	В	Ø5.6 mm SM Pigtail, FC/PC	S7060R ^c	Yes	LDM9LP or CLD1011LP	ITC4001 ^d

- a. Do not exceed the maximum optical power or maximum drive current, whichever occurs first.
- b. Laser diodes with A, B, C, or D pin codes have a built-in monitor photodiode and therefore support constant power operation.
- c. This socket is included with the purchase of the corresponding laser diode.
- d. The ITC4001 driver is only necessary if the LDM9LP mount or a custom mount is used, as the CLD1010LP and CLD1011LP are each a combined mount and driver.

Part Number	Description	Price	Availability
_P405-SF10	405 nm, 10 mW, B Pin Code, SM Fiber-Pigtailed Laser Diode, FC/PC	\$595.00	Today
_P405-SF10		\$595.00	3-5 Days
_P405-SF10	CWL = 408.0 nm, P = 10.0 mW (I = 42 mA), 25 °C	\$595.00	3-5 Days
_P405-SF10	CWL = 407.9 nm, P = 10.0 mW (I = 43 mA), 25 °C	\$595.00	Today
_P405-SF10	CWL = 405.2 nm, P = 10.0 mW (I = 46 mA), 25 °C	\$595.00	Today
_P405-SF10	CWL = 406.5 nm, P = 10.0 mW (I = 47 mA), 25 °C	\$595.00	Today
P405-SF30	405 nm, 30 mW, G Pin Code, SM Fiber-Pigtailed Laser Diode, FC/PC	\$1,210.00	3-5 Days
_P405-SF30	CWL = 407.4 nm, P = 30.0 mW (I = 90 mA), 25 °C	\$1,210.00	3-5 Days
P405-SF30	CWL = 407.9 nm, P = 30.0 mW (I = 93 mA), 25 °C	\$1,210.00	3-5 Days
P405-SF30	CWL = 408.2 nm, P = 30.0 mW (I = 117 mA), 25 °C	\$1,210.00	Today
_P406-SF20	406 nm, 20 mW, G Pin Code, SM Fiber-Pigtailed Laser Diode, FC/PC	\$890.00	Today
P406-SF20	CWL = 406.0 nm, P = 20.0 mW (I = 75 mA), 25 °C	\$890.00	Today
P406-SF20	CWL = 406.9 nm, P = 20.0 mW (I = 80 mA), 25 °C	\$890.00	Today
P450-SF15	450 nm, 15 mW, E Pin Code, SM Fiber-Pigtailed Laser Diode, FC/PC	\$775.00	Today
P450-SF15	CWL = 452.6 nm, P = 15.0 mW (I = 69 mA), 25 °C	\$775.00	Today
.P450-SF15	CWL = 447.5 nm, P = 15.0 mW (I = 81 mA), 25 °C	\$775.00	Today
.P450-SF15	CWL = 446.7 nm, P = 15.0 mW (I = 72 mA), 25 °C	\$775.00	Today
.P450-SF15	CWL = 452.1 nm, P = 15.0 mW (I = 73 mA), 25 °C	\$775.00	Today
P450-SF15	CWL = 446.0 nm, P = 15.0 mW (I = 86 mA), 25 °C	\$775.00	Today
P473-SF6	473 nm, 6 mW, B Pin Code, SM Fiber-Pigtailed Laser Diode, FC/PC	\$5,200.00	Today
.P473-SF6	CWL = 475.3 nm, P = 7.0 mW (I = 77 mA), 25 °C	\$5,200.00	3-5 Days

LP473-SF6	CWL = 468.2 nm, P = 7.0 mW (I = 78 mA), 25 °C	\$5,200.00	Today
LP473-SF6	CWL = 467.5 nm, P = 6.0 mW (I = 76 mA), 25 °C	\$5,200.00	Today
LP473-SF6	CWL = 468.7 nm, P = 6.0 mW (I = 71 mA), 25 °C	\$5,200.00	Today
LP488-SF20	488 nm, 20 mW, B Pin Code, SM Fiber-Pigtailed Laser Diode, FC/PC	\$4,800.00	Today
LP488-SF20	CWL = 487.3 nm, P = 20.0 mW (I = 68 mA), 25 °C	\$4,800.00	3-5 Days
LP488-SF20	CWL = 488.1 nm, P = 20.0 mW (I = 59 mA), 25 °C	\$4,800.00	Today
LP488-SF20	CWL = 487.3 nm, P = 20.0 mW (I = 59 mA), 25 °C	\$4,800.00	Today
LP488-SF20	CWL = 487.4 nm, P = 20.0 mW (I = 64 mA), 25 °C	\$4,800.00	Today

Hide 520 nm Pigtail

520 nm Pigtail

Item #	Info	Wavelength	Power (Typ.) ^a	Typical/Max Drive Current ^a	Pin Code ^b	Package	Compatible Socket	Wavelength Tested	Recommended Mounts	Recommended Driver
LP520-SF15	0	520 nm	15 mW	140 mA / 180 mA	Е	Ø9 mm SM Pigtail, FC/PC	S8060 or S8060-4	Yes	LDM9LP or CLD1010LP ^c	ITC4001 ^d

- a. Do not exceed the maximum optical power or maximum drive current, whichever occurs first.
- b. Laser diodes with A, B, C, or D pin codes have a built-in monitor photodiode and therefore support constant power operation.
- c. The CLD1010LP has a compliance voltage of 7.0 V and thus will not be sufficient to drive all LP520-SF15 units. To ensure compatibility, please verify that the operating voltage on the item-specific datasheet does not exceed 7.0 V.
- d. The ITC4001 driver is only necessary if the LDM9LP mount or a custom mount is used, as the CLD1010LP is both a mount and a driver.

Part Number	Description	Price	Availability
LP520-SF15	520 nm, 15 mW, E Pin Code, SM Fiber-Pigtailed Laser Diode, FC/PC	\$650.00	Today
LP520-SF15	CWL = 512.7 nm, P = 15.0 mW (I = 122 mA), 25 °C	\$650.00	3-5 Days
LP520-SF15	CWL = 513.1 nm, P = 15.0 mW (I = 132 mA), 25 °C	\$650.00	Today
LP520-SF15	CWL = 515.2 nm, P = 15.0 mW (I = 105 mA), 25 °C	\$650.00	Today
LP520-SF15	CWL = 513.5 nm, P = 15.0 mW (I = 104 mA), 25 °C	\$650.00	Today
LP520-SF15	CWL = 512.1 nm, P = 15.0 mW (I = 136 mA), 25 °C	\$650.00	Today
LP520-SF15	CWL = 522.4 nm, P = 15.0 mW (I = 96 mA), 25 °C	\$650.00	Today
LP520-SF15	CWL = 516.2 nm, P = 15.0 mW (I = 97 mA), 25 °C	\$650.00	Today
LP520-SF15		\$650.00	Today
LP520-SF15	CWL = 514.2 nm, P = 15.0 mW (I = 104 mA), 25 °C	\$650.00	Today
LP520-SF15	CWL = 517.5 nm, P = 15.0 mW (I = 110 mA), 25 °C	\$650.00	Today
LP520-SF15		\$650.00	Today
LP520-SF15	CWL = 515.7 nm, P = 15.0 mW (I = 116 mA), 25 °C	\$650.00	3-5 Days
LP520-SF15	CWL = 517.2 nm, P = 15.0 mW (I = 108 mA), 25 °C	\$650.00	3-5 Days
LP520-SF15	CWL = 517.7 nm, P = 15.0 mW (I = 90 mA), 25 °C	\$650.00	Today

Hide 635 - 685 nm Pigtails

635 - 685 nm Pigtails

Item #	Info	Wavelength	Power (Typ.) ^a	Typical/Max Drive Current ^a	Pin Code ^b	Package	Compatible Socket	Wavelength Tested	Recommended Mount(s)	Recommended Driver
LPS-635-FC	0	635 nm	2.5 mW	70 mA / 95 mA	А	Ø9 mm SM Pigtail, FC/PC	S8060 or S8060-4	Yes	LDM9LP or CLD1010LP	ITC4001 ^d
LP635-SF8	0	635 nm	8 mW	60 mA / 80	А	Ø5.6 mm SM	S7060R ^c	Yes	LDM9LP or CLD1010LP	ITC4001 ^d

				mA		Pigtail, FC/PC				
LP637-SF70	0	637 nm	70 mW	220 mA / 300 mA	G	Ø5.6 mm SM Pigtail, FC/PC	S7060R ^c	Yes	LDM9LP or CLD1010LP	ITC4001 ^d
LP642-SF20	0	642 nm	20 mW	90 mA / 140 mA	Α	Ø5.6 mm SM Pigtail, FC/PC	S7060R ^c	Yes	LDM9LP or CLD1010LP	ITC4001 ^d
LPS-660-FC	0	658 nm	7.5 mW	80 mA / 95 mA	С	Ø5.6 mm SM Pigtail, FC/PC	S7060R ^c	Yes	LDM9LP or CLD1011LP	ITC4001 ^d
LP660-SF20	0	658 nm	20 mW	80 mA / 110 mA	Α	Ø5.6 mm SM Pigtail, FC/PC	S7060R ^c	Yes	LDM9LP or CLD1010LP	ITC4001 ^d
LP660-SF40	0	658 nm	40 mW	135 mA / 170 mA	Н	Ø5.6 mm SM Pigtail, FC/PC	S7060R ^c	Yes	LDM9LP or CLD1011LP	ITC4001 ^d
LP660-SF60	0	658 nm	60 mW	210 mA / 250 mA	Н	Ø5.6 mm SM Pigtail, FC/PC	S7060R ^c	Yes	LDM9LP or CLD1011LP	ITC4001 ^d
LPS-675-FC	0	670 nm	2.5 mW	55 mA / 90 mA	Α	Ø9 mm SM Pigtail, FC/PC	S8060 or S8060-4	Yes	LDM9LP or CLD1010LP	ITC4001 ^d
LP685-SF15	0	685 nm	15 mW	55 mA / 80 mA	С	Ø5.6 mm SM Pigtail, FC/PC	S7060R ^c	Yes	LDM9LP or CLD1011LP	ITC4001 ^d

- a. Do not exceed the maximum optical power or maximum drive current, whichever occurs first.
- b. Laser diodes with A, B, C, or D pin codes have a built-in monitor photodiode and therefore support constant power operation.
- c. This socket is included with the purchase of the corresponding laser diode.
- d. The ITC4001 driver is only necessary if the LDM9LP mount or a custom mount is used, as the CLD1010LP and CLD1011LP are each a combined mount and driver.

Part Number	Description	Price	Availabilit
.PS-635-FC	635 nm, 2.5 mW, A Pin Code, SM Fiber-Pigtailed Laser Diode, FC/PC	\$446.00	Today
PS-635-FC	CWL = 637.4 nm, P = 2.5 mW (I = 59 mA), 25 °C	\$446.00	3-5 Days
_PS-635-FC	CWL = 637.2 nm, P = 2.5 mW (I = 56 mA), 25 °C	\$446.00	3-5 Days
_PS-635-FC	CWL = 637.4 nm, P = 2.5 mW (I = 54 mA), 25 °C	\$446.00	3-5 Days
_PS-635-FC	CWL = 637.5 nm, P = 2.5 mW (I = 58 mA), 25 °C	\$446.00	3-5 Days
_PS-635-FC	CWL = 637.4 nm, P = 2.5 mW (I = 54 mA), 25 °C	\$446.00	3-5 Days
LPS-635-FC	CWL = 637.6 nm, P = 2.5 mW (I = 62 mA), 25 °C	\$446.00	Today
LPS-635-FC	CWL = 637.2 nm, P = 2.5 mW (I = 53 mA), 25 °C	\$446.00	Today
LPS-635-FC	CWL = 637.3 nm, P = 2.5 mW (I = 54 mA), 25 °C	\$446.00	Today
_PS-635-FC	CWL = 637.8 nm, P = 2.5 mW (I = 56 mA), 25 °C	\$446.00	Today
_PS-635-FC	CWL = 637.2 nm, P = 2.5 mW (I = 54 mA), 25 °C	\$446.00	Today
_PS-635-FC	CWL = 637.4 nm, P = 2.5 mW (I = 57 mA), 25 °C	\$446.00	Today
_P635-SF8	635 nm, 8.0 mW, A Pin Code, SM Fiber-Pigtailed Laser Diode, FC/PC	\$587.00	Today
_P635-SF8	CWL = 638.6 nm, P = 8.0 mW (I = 74 mA), 25 °C	\$587.00	3-5 Days
_P635-SF8	CWL = 639.7 nm, P = 8.0 mW (I = 80 mA), 25 °C	\$587.00	3-5 Days
_P635-SF8	CWL = 639.6 nm, P = 8.0 mW (I = 76 mA), 25 °C	\$587.00	3-5 Days
_P635-SF8	CWL = 639.3 nm, P = 8.0 mW (I = 81 mA), 25 °C	\$587.00	3-5 Days
P635-SF8	CWL = 640.2 nm, P = 8.0 mW (I = 78 mA), 25 °C	\$587.00	3-5 Days
_P635-SF8	CWL = 639.2 nm, P = 8.0 mW (I = 74 mA), 25 °C	\$587.00	Today
_P635-SF8	CWL = 639.2 nm, P = 8.0 mW (I = 78 mA), 25 °C	\$587.00	Today
_P635-SF8	CWL = 639.7 nm, P = 8.0 mW (I = 77 mA), 25 °C	\$587.00	Today
P635-SF8	CWL = 639.9 nm, P = 8.0 mW (I = 79 mA), 25 °C	\$587.00	3-5 Days
P637-SF70	637 nm, 70 mW, G Pin Code, SM Fiber-Pigtailed Laser Diode, FC/PC	\$714.00	Today
P637-SF70	CWL = 640.0 nm, P = 70.0 mW (I = 283 mA), 25 °C	\$714.00	3-5 Days
P637-SF70	CWL = 638.5 nm, P = 70.0 mW (I = 249 mA), 25 °C	\$714.00	3-5 Days
P637-SF70	CWL = 639.1 nm, P = 70.0 mW (I = 240 mA), 25 °C	\$714.00	3-5 Days
_P637-SF70	CWL = 637.5 nm, P = 70.0 mW (I = 199 mA), 25 °C	\$714.00	3-5 Days

P637-SF70	CWL = 638.5 nm, P = 70.0 mW (I = 216 mA), 25 °C	\$714.00	3-5 Days
P637-SF70	CWL = 638.1 nm, P = 70.0 mW (I = 202 mA), 25 °C	\$714.00	Today
P642-SF20	642 nm, 20 mW, A Pin Code, SM Fiber-Pigtailed Laser Diode, FC/PC	\$690.00	3-5 Days
P642-SF20	CWL = 641.0 nm, P = 20.0 mW (I = 101 mA), 25 °C	\$690.00	3-5 Days
.P642-SF20	CWL = 642.2 nm, P = 20.0 mW (I = 98 mA), 25 °C	\$690.00	3-5 Days
.P642-SF20	CWL = 642.2 nm, P = 20.0 mW (I = 93 mA), 25 °C	\$690.00	3-5 Days
PS-660-FC	658 nm, 7.5 mW, C Pin Code, SM Fiber-Pigtailed Laser Diode, FC/PC	\$446.00	Today
.PS-660-FC	CWL = 657.1 nm, P = 7.5 mW (I = 79 mA), 25 °C	\$446.00	3-5 Days
.PS-660-FC	CWL = 658.2 nm, P = 7.5 mW (I = 75 mA), 25 °C	\$446.00	3-5 Days
.PS-660-FC	CWL = 659.1 nm, P = 7.5 mW (I = 75 mA), 25 °C	\$446.00	3-5 Days
.PS-660-FC		\$446.00	Today
.PS-660-FC		\$446.00	Today
.P660-SF20	658 nm, 20 mW, A Pin Code, SM Fiber-Pigtailed Laser Diode, FC/PC	\$525.00	Today
P660-SF20	CWL = 661.3 nm, P = 20.0 mW (I = 90 mA), 25 °C	\$525.00	3-5 Days
.P660-SF20	CWL = 661.2 nm, P = 20.0 mW (I = 76 mA), 25 °C	\$525.00	3-5 Days
.P660-SF20		\$525.00	Today
P660-SF20	CWL = 661.9 nm, P = 20.0 mW (I = 78 mA), 25 °C	\$525.00	Today
P660-SF20	CWL = 661.7 nm, P = 20.0 mW (I = 74 mA), 25 °C	\$525.00	Today
P660-SF20	CWL = 661.8 nm, P = 20.0 mW (I = 89 mA), 25 °C	\$525.00	Today
.P660-SF20	CWL = 661.7 nm, P = 20.0 mW (I = 85 mA), 25 °C	\$525.00	Today
P660-SF40	658 nm, 40 mW, H Pin Code, SM Fiber-Pigtailed Laser Diode, FC/PC	\$595.00	Today
.P660-SF40	CWL = 659.5 nm, P = 40.0 mW (I = 128 mA), 25 °C	\$595.00	3-5 Days
.P660-SF40	CWL = 660.3 nm, P = 40.0 mW (I = 133 mA), 25 °C	\$595.00	Today
P660-SF40	CWL = 660.0 nm, P = 40.0 mW (I = 144 mA), 25 °C	\$595.00	Today
.P660-SF40	CWL = 660.2 nm, P = 40.0 mW (I = 153 mA), 25 °C	\$595.00	Today
P660-SF40	CWL = 660.2 nm, P = 40.0 mW (I = 135 mA), 25 °C	\$595.00	Today
.P660-SF60	658 nm, 60 mW, H Pin Code, SM Fiber-Pigtailed Laser Diode, FC/PC	\$645.00	3-5 Days
P660-SF60	CWL = 660.0 nm, P = 60.0 mW (I = 227 mA), 25 °C	\$645.00	3-5 Days
P660-SF60	CWL = 660.4 nm, P = 60.0 mW (I = 231 mA), 25 °C	\$645.00	3-5 Days
P660-SF60	CWL = 660.4 nm, P = 60.0 mW (I = 214 mA), 25 °C	\$645.00	Today
-PS-675-FC	670 nm, 2.5 mW, A Pin Code, SM Fiber-Pigtailed Laser Diode, FC/PC	\$446.00	Today
-PS-675-FC	CWL = 677.6 nm, P = 2.5 mW (I = 39 mA), 25 °C	\$446.00	3-5 Days
PS-675-FC	CWL = 676.3 nm, P = 2.5 mW (I = 42 mA), 25 °C	\$446.00	3-5 Days
.PS-675-FC	CWL = 675.6 nm, P = 2.5 mW (I = 45 mA), 25 °C	\$446.00	Today
.PS-675-FC	CWL = 676.2 nm, P = 2.5 mW (I = 45 mA), 25 °C	\$446.00	Today
.P685-SF15	685 nm, 15 mW, C Pin Code, SM Fiber-Pigtailed Laser Diode, FC/PC	\$513.00	Today
.P685-SF15	CWL = 686.3 nm, P = 15.0 mW (I = 65 mA), 25 °C	\$513.00	3-5 Days
_P685-SF15		\$513.00	Today
P685-SF15	CWL = 686.3 nm, P = 15.0 mW (I = 56 mA), 25 °C	\$513.00	Today
_P685-SF15	CWL = 686.1 nm, P = 15.0 mW (I = 60 mA), 25 °C	\$513.00	Today

700 - 1100 nm Pigtails

				Typical/Max						
Item #	Info	Wavelength	Power (Typ.) ^a	Drive Current ^a	Pin Code ^b	Package	Compatible Socket	Wavelength Tested	Recommended Mount(s)	Recommended Driver
LP705-SF15	0	705 nm	15 mW	55 mA / 80 mA	С	Ø5.6 mm SM Pigtail, FC/PC	S7060R ^c	Yes	LDM9LP or CLD1011LP	ITC4001 ^d
LPS-785-FC	0	785 nm	10 mW	65 mA / 90 mA	А	Ø5.6 mm SM Pigtail, FC/PC	S7060R ^c	Yes	LDM9LP or CLD1010LP	ITC4001 ^d
LP785-SF20	0	785 nm	20 mW	85 mA / 120 mA	А	Ø5.6 mm SM Pigtail, FC/PC	S7060R ^c	Yes	LDM9LP or CLD1010LP	ITC4001 ^d
LP785-SF100	0	785 nm	100 mW	300 mA / 450 mA	Н	Ø9 mm SM Pigtail, FC/PC	S8060 or S8060-4	Yes	LDM9LP or CLD1011LP	ITC4001 ^d
LP808-SF30	0	808 nm	30 mW	110 mA / 150 mA	А	Ø5.6 mm SM Pigtail, FC/PC	S7060R ^c	Yes	LDM9LP or CLD1010LP	ITC4001 ^d
LP808-SA40	0	808 nm	40 mW	140 mA / 200 mA	А	Ø9 mm SM Pigtail, FC/APC	S8060 or S8060-4	Yes	LDM9LP or CLD1010LP	ITC4001 ^d
LPS-830-FC	0	830 nm	10 mW	50 mA / 80 mA	С	Ø5.6 mm SM Pigtail, FC/PC	S7060R ^c	Yes	LDM9LP or CLD1011LP	ITC4001 ^d
LP830-SF30	0	830 nm	30 mW	115 mA / 160 mA	А	Ø9 mm SM Pigtail, FC/PC	S8060 or S8060-4	Yes	LDM9LP or CLD1010LP	ITC4001 ^d
LP852-SF30	0	852 nm	30 mW	115 mA / 160 mA	А	Ø9 mm SM Pigtail, FC/PC	S8060 or S8060-4	Yes	LDM9LP or CLD1010LP	ITC4001 ^d
LP880-SF3	0	880 nm	3 mW	25 mA / 40 mA	А	Ø5.6 mm SM Pigtail, FC/PC	S7060R ^c	Yes	LDM9LP or CLD1010LP	ITC4001 ^d
LP915-SF40	0	915 nm	40 mW	130 mA / 200 mA	А	Ø9 mm SM Pigtail, FC/PC	S8060 or S8060-4	Yes	LDM9LP or CLD1010LP	ITC4001 ^d
LP940-SF30	0	940 nm	30 mW	90 mA / 120 mA	А	Ø9 mm SM Pigtail, FC/PC	S8060 or S8060-4	Yes	LDM9LP or CLD1010LP	ITC4001 ^d
LP980-SF15	0	980 nm	15 mW	70 mA / 90 mA	Е	Ø5.6 mm SM Pigtail, FC/PC	S7060R ^c	Yes	LDM9LP or CLD1010LP	ITC4001 ^d
LP980-SA80	0	980 nm	80 mW	220 mA / 300 mA	А	Ø9 mm SM Pigtail, FC/APC	S8060 or S8060-4	Yes	LDM9LP or CLD1010LP	ITC4001 ^d
LPS-1060-FC	0	1064 nm	50 mW	220 mA / 300 mA	А	Ø9 mm SM Pigtail, FC/PC	S8060 or S8060-4	Yes	LDM9LP or CLD1010LP	ITC4001 ^d

- a. Do not exceed the maximum optical power or maximum drive current, whichever occurs first.
- b. Laser diodes with A, B, C, or D pin codes have a built-in monitor photodiode and therefore support constant power operation.
- c. This socket is included with the purchase of the corresponding laser diode.
- d. The ITC4001 driver is only necessary if the LDM9LP mount or a custom mount is used, as the CLD1010LP and CLD1011LP are each a combined mount and driver.

Specifications

LP980-SA80 - 980 nm, 80 mW, A Pin Code, SM Fiber-Pigtailed Laser Diode, FC/APC

Fiber Specs Drawing Spectrum



Characteristic	MIN	TYP	MAX	UNIT
Center Wavelength	970	980	990	nm
Optical Output Power (CW)	-	80	85	mW
Operating Voltage	-	1.5	3.0	V
Operating Current	-	220	300	mA
Threshold Current	-	20	50	mA
Monitor Current	-	0.45	-	mA
Slope Efficiency	0.20	0.40	-	mW/mA

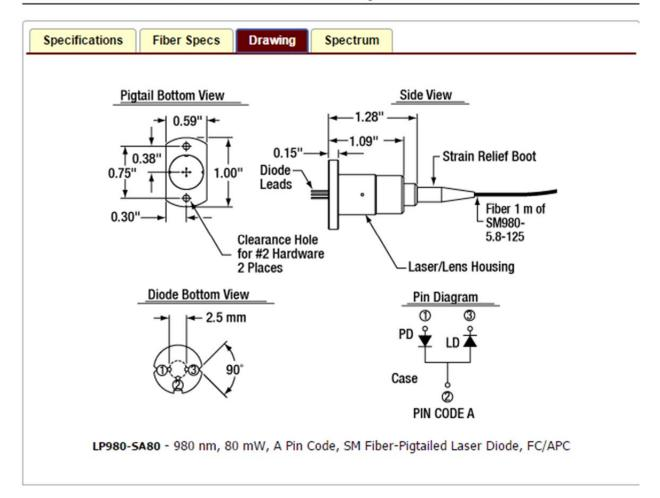
Absolute Maximum Ratings ^a								
Characteristic								
Fiber Output Power	85	mW						
LD Reverse Voltage	2	V						
PD Reverse Voltage	20	V						
Operating Temperature	0 to 50	°C						
Storage Temperature	-10 to 65	°C						

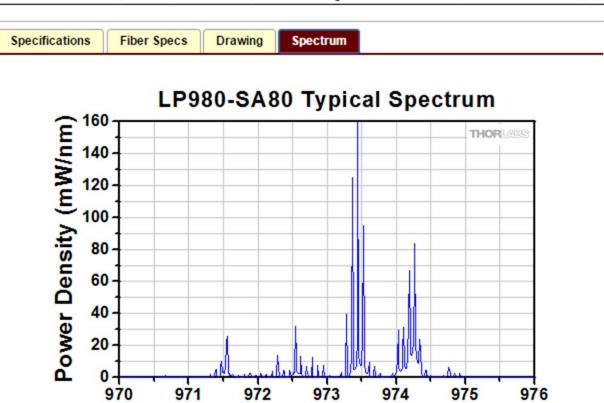
a. Absolute Maximum Rating specifications should never be exceeded. Operating beyond these conditions can seriously damage the laser. For more information, please see the <u>Laser Diode Tutorial</u>.

LP980-SA80 - 980 nm, 80 mW, A Pin Code, SM Fiber-Pigtailed Laser Diode, FC/APC



Fib	er Specifications
Characteristic	
Fiber Type	SM980-5.8-125
Mode Field Diameter ^a	5.8 μm @ 980 nm
Numerical Aperture	0.13 - 0.15
Fiber Length	1 m
Connector	FC/APC, 2.0 mm Narrow Key





Click for Raw Data

Wavelength (nm)

The plot above gives a typical spectrum for the LP980-SA80 SM Fiber-Pigtailed Laser Diode as measured by Thorlabs' OSA201 Fourier Transform Optical Spectrum Analyzer, which offers a maximum spectral resolution of 7.5 GHz (0.25 cm⁻¹). The spectrum was taken with a current of 220 mA and at ambient temperature (25 °C).

Part Number	Description	Price	Availability
_P705-SF15	705 nm, 15 mw, C Pin Code, SM Fiber-Pigtailed Laser Diode, FC/PC	\$1,095.00	3-5 Days
_P705-SF15	CWL = 703.9 nm, P = 15.0 mW (I = 59 mA), 25 °C	\$1,095.00	3-5 Days
_PS-785-FC	785 nm, 10 mW, A Pin Code, SM Fiber-Pigtailed Laser Diode, FC/PC	\$419.00	Today
_PS-785-FC	CWL = 778.4 nm, P = 10.0 mW (I = 54 mA), 25 °C	\$419.00	3-5 Days
_PS-785-FC	CWL = 777.1 nm, P = 10.0 mW (I = 51 mA), 25 °C	\$419.00	3-5 Days
_PS-785-FC	CWL = 777.4 nm, P = 10.0 mW (I = 58 mA), 25 °C	\$419.00	Today
_P785-SF20	785 nm, 20 mW, A Pin Code, SM Fiber-Pigtailed Laser Diode, FC/PC	\$485.00	Today
_P785-SF20	CWL = 786.5 nm, P = 20.0 mW (I = 60 mA), 25 °C	\$485.00	Today
_P785-SF20	CWL = 785.7 nm, P = 20.0 mW (I = 67 mA), 25 °C	\$485.00	Today
_P785-SF100	785 nm, 100 mW, H Pin Code, SM Fiber Pigtailed Laser Diode, FC/PC	\$949.00	3-5 Days
_P785-SF100	CWL = 786.3 nm, P = 100.0 mW (I = 314 mA), 25 °C	\$949.00	3-5 Days
_P785-SF100	CWL = 788.1 nm, P = 100.0 mW (I = 386 mA), 25 °C	\$949.00	Today
_P785-SF100	CWL = 786.4 nm, P = 100.0 mW (I = 342 mA), 25 °C	\$949.00	3-5 Days
_P785-SF100	CWL = 787.3 nm, P = 100.0 mW (I = 392 mA), 25 °C	\$949.00	3-5 Days
P785-SF100	CWL = 785.0 nm, P = 100.0 mW (I = 302 mA), 25 °C	\$949.00	3-5 Days
P785-SF100	CWL = 786.6 nm, P = 100.0 mW (I = 380 mA), 25 °C	\$949.00	3-5 Days
P808-SF30	808 nm, 30 mW, A Pin Code, SM Fiber-Pigtailed Laser Diode, FC/PC	\$843.00	Today

P808-SF30	CWL = 803.0 nm, P = 30.0 mW (I = 100 mA), 25 °C	\$843.00	3-5 Days
P808-SF30	CWL = 803.5 nm, P = 30.0 mW (I = 112 mA), 25 °C	\$843.00	Today
P808-SF30	CWL = 802.5 nm, P = 30.0 mW (I = 111 mA), 25 °C	\$843.00	Today
.P808-SF30	CWL = 801.7 nm, P = 30.0 mW (I = 99 mA), 25 °C	\$843.00	Today
.P808-SF30		\$843.00	Today
.P808-SA40	808 nm, 40 mW, A Pin Code, SM Fiber-Pigtailed Laser Diode, FC/APC	\$949.00	Today
P808-SA40	CWL = 800.8 nm, P = 40.0 mW (I = 106 mA), 25 °C	\$949.00	Today
.PS-830-FC	830 nm, 10 mW, C Pin Code, SM Fiber-Pigtailed Laser Diode, FC/PC	\$494.00	Today
.PS-830-FC	CWL = 826.2 nm, P = 10.0 mW (I = 56 mA), 25 °C	\$494.00	3-5 Days
.PS-830-FC	CWL = 826.1 nm, P = 10.0 mW (I = 49 mA), 25 °C	\$494.00	3-5 Days
.PS-830-FC	CWL = 827.3 nm, P = 10.0 mW (I = 43 mA), 25 °C	\$494.00	Today
.PS-830-FC	CWL = 828.1 nm, P = 10.0 mW (I = 55 mA), 25 °C	\$494.00	Today
.P830-SF30	830 nm, 30 mW, A Pin Code, SM Fiber-Pigtailed Laser Diode, FC/PC	\$843.00	Today
P830-SF30	CWL = 826.0 nm, P = 30.0 mW (I = 88 mA), 25 °C	\$843.00	3-5 Days
P830-SF30	CWL = 825.5 nm, P = 30.0 mW (I = 108 mA), 25 °C	\$843.00	Today
.P830-SF30	CWL = 824.7 nm, P = 30.0 mW (I = 115 mA), 25 °C	\$843.00	Today
.P852-SF30	852 nm, 30 mW, A Pin Code, SM Fiber-Pigtailed Laser Diode, FC/PC	\$790.00	3-5 Days
.P852-SF30	CWL = 846.8 nm, P = 30.0 mW (I = 111 mA), 25 °C	\$790.00	Today
.P880-SF3	880 nm, 3 mW, A Pin Code, SM Fiber-Pigtailed Laser Diode, FC/PC	\$455.00	Today
.P880-SF3	CWL = 876.5 nm, P = 3.0 mW (I = 28 mA), 25 °C	\$455.00	Today
.P880-SF3	CWL = 877.0 nm, P = 3.0 mW (I = 28 mA), 25 °C	\$455.00	Today
.P880-SF3	CWL = 877.0 nm, P = 3.0 mW (I = 25 mA), 25 °C	\$455.00	Today
.P915-SF40	915 nm, 40 mW, A Pin Code, SM Fiber-Pigtailed Laser Diode, FC/PC	\$849.00	Today
.P915-SF40	CWL = 910.0 nm, P = 40.0 mW (I = 125 mA), 25 °C	\$849.00	Today
.P940-SF30	940 nm, 30 mW, A Pin Code, SM Fiber-Pigtailed Laser Diode, FC/PC	\$690.00	Today
.P940-SF30	CWL = 942.6 nm, P = 30.0 mW (I = 96 mA), 25 °C	\$690.00	3-5 Days
.P940-SF30	CWL = 943.4 nm, P = 30.0 mW (I = 106 mA), 25 °C	\$690.00	Today
P940-SF30	CWL = 943.4 nm, P = 30.0 mW (I = 120 mA), 25 °C	\$690.00	Today
.P940-SF30	CWL = 944.0 nm, P = 30.0 mW (I = 99 mA), 25 °C	\$690.00	Today
.P980-SF15	980 nm, 15 mW, E Pin Code, SM Fiber-Pigtailed Laser Diode, FC/PC	\$445.00	3-5 Days
.P980-SA80	980 nm, 80 mW, A Pin Code, SM Fiber-Pigtailed Laser Diode, FC/APC	\$595.00	Lead Time
-PS-1060-FC	1064 nm, 50 mW, A Pin Code, SM Fiber-Pigtailed Laser Diode, FC/PC	\$1,200.00	Today
.PS-1060-FC	CWL = 1062.6 nm, P = 50.0 mW (I = 168 mA), 25 °C	\$1,200.00	3-5 Days
.PS-1060-FC	CWL = 1061.2 nm, P = 50.0 mW (I = 154 mA), 25 °C	\$1,200.00	3-5 Days
PS-1060-FC	CWL = 1060.4 nm, P = 50.0 mW (I = 152 mA), 25 °C	\$1,200.00	3-5 Days
.PS-1060-FC	CWL = 1054.2 nm, P = 50.0 mW (I = 200 mA), 25 °C	\$1,200.00	3-5 Days
.PS-1060-FC	CWL = 1063.4 nm, P = 50.0 mW (I = 148 mA), 25 °C	\$1,200.00	3-5 Days
PS-1060-FC	CWL = 1061.9 nm, P = 50.0 mW (I = 141 mA), 25 °C	\$1,200.00	3-5 Days
PS-1060-FC	CWL = 1063.7 nm, P = 50.0 mW (I = 142 mA), 25 °C	\$1,200.00	Today
LPS-1060-FC	CWL = 1061.9 nm, P = 50.0 mW (I = 153 mA), 25 °C	\$1,200.00	Today

Hide 1310 nm Pigtails

1310 nm Pigtails

Item #	Info	Wavelength	Power (Typ.) ^a	Typical/Max Drive Current ^a	Pin Code ^b	Package	Compatible Socket	Wavelength Tested	Recommended Mounts	Recommended Driver
LPS-1310-FC	0	1310 nm	2.5 mW	20 mA / 35 mA	D	Ø5.6 mm SM Pigtail, FC/PC	-	Yes	LDM9LP or CLD1010LP	ITC4001 ^c
LPSC-1310-FC	0	1310 nm	50 mW	350 mA / 500 mA	E	Ø5.6 mm SM Pigtail, FC/PC	S7060R	Yes	LDM9LP or CLD1010LP	ITC4001 ^c

- a. Do not exceed the maximum optical power or maximum drive current, whichever occurs first.
- b. Laser diodes with A, B, C, or D pin codes have a built-in monitor photodiode and therefore support constant power operation.
- c. The ITC4001 driver is only necessary if the LDM9LP mount or a custom mount is used, as the CLD1010LP is both a mount and a driver.

Part Number	Description	Price	Availability
LPS-1310-FC	1310 nm, 2.5 mW, D Pin Code, SM Fiber-Pigtailed Laser Diode, FC/PC	\$446.00	Today
LPS-1310-FC	CWL = 1313.1 nm, P = 2.5 mW (I = 21 mA), 25 °C	\$446.00	Today
LPS-1310-FC	CWL = 1311.2 nm, P = 2.5 mW (I = 27 mA), 25 °C	\$446.00	3-5 Days
LPS-1310-FC	CWL = 1310.2 nm, P = 2.5 mW (I = 21 mA), 25 °C	\$446.00	Today
LPS-1310-FC	CWL = 1310.3 nm, P = 2.5 mW (I = 22 mA), 25 °C	\$446.00	Today
LPSC-1310-FC	1310 nm, 50 mW, E Pin Code, SM Fiber-Pigtailed Laser Diode, FC/PC	\$621.00	Today
LPSC-1310-FC	CWL = 1313.7 nm, P = 50.0 mW (I = 237 mA), 25 °C	\$621.00	3-5 Days
LPSC-1310-FC		\$621.00	Today

Hide 1550 nm Pigtails

1550 nm Pigtails

Item #	Info	Wavelength	Power (Typ.) ^a	Typical/Max Drive Current ^a	Pin Code ^b	Package	Compatible Socket	Wavelength Tested	Recommended Mounts	Recommended Driver
LPS-1550-FC	0	1550 nm	1.5 mW	30 mA / 50 mA	D	Ø5.6 mm SM Pigtail, FC/PC	-	Yes	LDM9LP or CLD1010LP	ITC4001 ^c
LPSC-1550-FC	0	1550 nm	50 mW	250 mA / 500 mA	Е	Ø5.6 mm SM Pigtail, FC/PC	S7060R	Yes	LDM9LP or CLD1010LP	ITC4001 ^c

- a. Do not exceed the maximum optical power or maximum drive current, whichever occurs first.
- b. Laser diodes with A, B, C, or D pin codes have a built-in monitor photodiode and therefore support constant power operation.
- c. The ITC4001 driver is only necessary if the LDM9LP mount or a custom mount is used, as the CLD1010LP is both a mount and a driver.

Part Number	Description	Price	Availability
LPS-1550-FC	1550 nm, 1.5 mW, D Pin Code, SM Fiber-Pigtailed Laser Diode, FC/PC	\$534.00	3-5 Days
LPS-1550-FC	CWL = 1548.0 nm, P = 1.5 mW (I = 25 mA), 25 °C	\$534.00	3-5 Days
LPS-1550-FC	CWL = 1548.4 nm, P = 1.5 mW (I = 25 mA), 25 °C	\$534.00	Today
LPS-1550-FC		\$534.00	3-5 Days
LPS-1550-FC		\$534.00	3-5 Days
LPSC-1550-FC	1550 nm, 50 mW, E Pin Code, SM Fiber-Pigtailed Laser Diode, FC/PC	\$685.00	Today
LPSC-1550-FC	CWL = 1553.0 nm, P = 50.0 mW (I = 454 mA), 25 °C	\$685.00	3-5 Days
LPSC-1550-FC	CWL = 1552.2 nm, P = 50.0 mW (I = 467 mA), 25 °C	\$685.00	3-5 Days
LPSC-1550-FC	CWL = 1549.7 nm, P = 50.0 mW (I = 447 mA), 25 °C	\$685.00	Today
LPSC-1550-FC	CWL = 1551.7 nm, P = 50.0 mW (I = 457 mA), 25 °C	\$685.00	Today

Hide 1620 - 1650 nm Pigtails

1620 - 1650 nm Pigtails

Item #	Info	Wavelength	Power (Typ.) ^a	Typical/Max Drive Current ^a	Pin Code ^b	Package	Compatible Socket	Wavelength Tested	Recommended Mounts	Recommended Driver
LPSC-1625-FC	0	1625 nm	50 mW	350 mA / 500 mA	Е	Ø5.6 mm SM Pigtail, FC/PC	S7060R	Yes	LDM9LP or CLD1010LP	ITC4001 ^c

- a. Do not exceed the maximum optical power or maximum drive current, whichever occurs first.
- b. Laser diodes with A, B, C, or D pin codes have a built-in monitor photodiode and therefore support constant power operation.
- c. The ITC4001 driver is only necessary if the LDM9LP mount or a custom mount is used, as the CLD1010LP is both a mount and a driver.

Part Number	Description	Price	Availability
LPSC-1625-FC	1625 nm, 50 mW, E Pin Code, SM Fiber-Pigtailed Laser Diode, FC/PC	\$685.00	Today
LPSC-1625-FC	CWL = 1623.2 nm, P = 50.0 mW (I = 288 mA), 25 °C	\$685.00	3-5 Days
LPSC-1625-FC	CWL = 1622.5 nm, P = 50.0 mW (I = 324 mA), 25 °C	\$685.00	Today

Visit the *Pigtailed Laser Diodes, Single Mode Fiber* page for pricing and availability information: https://www.thorlabs.com/newgrouppage9.cfm?objectgroup_id=1489